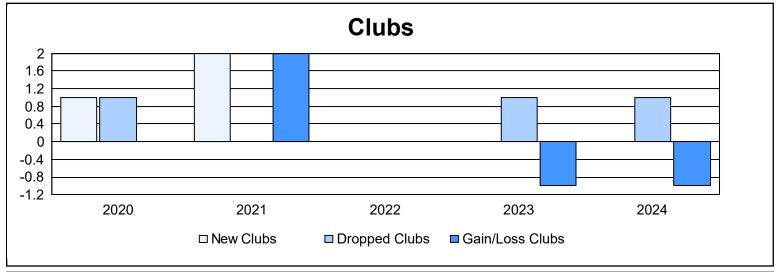
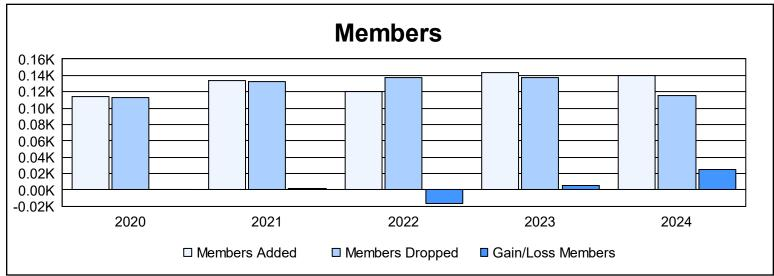
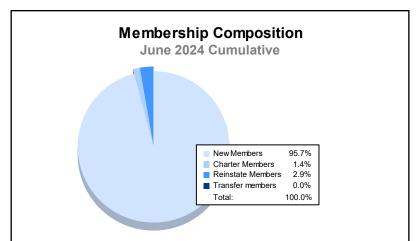
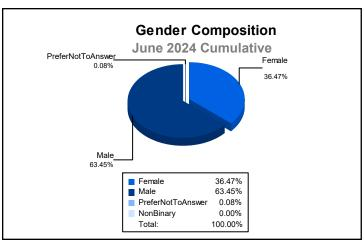
District 22 B As of June 2024 Cumulative

Year	New Clubs	Dropped Clubs	Gain/ Loss Clubs	New Members	Charter Members	Reinstate Members	Transfer Members	Total Member Added	Total Members Dropped	Gain/ Loss Members
2019-2020	1	1	0	88	21	3	2	114	113	1
2020-2021	2	0	2	62	63	3	6	134	132	2
2021-2022	0	0	0	112	2	4	2	120	137	-17
2022-2023	0	1	-1	120	12	4	7	143	137	6
2023-2024	0	1	-1	134	2	4	0	140	115	25
Average	1	1	0	103	20	4	3	130	127	3









MBR0065 Page 2 of 2 8/14/2024 5:23:31PM